VARIANT 14" SQUARE UNDERCOUNTER BASIN

Cat. No.

5-603WH





Drain not provided

W: $16-\frac{3}{4}$ "D: $16-\frac{3}{4}$ "H: $7-\frac{1}{4}$ "Flange: $2-\frac{3}{4}$ " W x $2-\frac{3}{4}$ " H

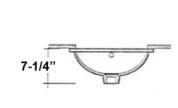
Features:

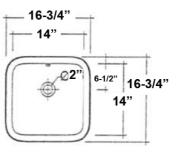
- ► Made of vitreous china
- ► Square shape
- ► Pre-drilled overflow hole
- ► Undercounter
- ► Mounting clips needed (Order Seperately)
- ▶ Drain opening for standard 1-¾" drain fitting

Colors:

WH White

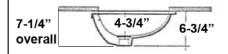
Compliance Certification Meets or exceeds the following specifications: ASME A112.19.2 2013 and CSA B45.1-08 for Vitreous china fixtures.





Interior Dimensions:

Basin Interior: 14" x 14" Basin Depth: 4-3/4" Back of basin to center of drain: 6-1/2" Water depth to overflow: 4"



Dimensions of fixture are nominal and may vary within the range of tolerances established by ASMEI Standard A112.19.2. Dimensions and specifications subject to change without notice.